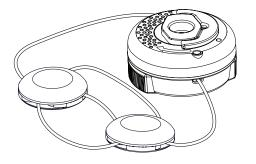
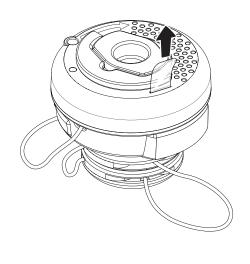
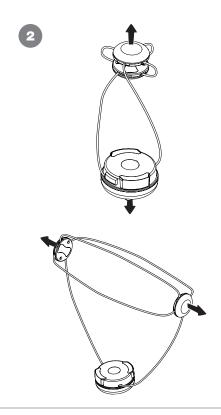
InVue.

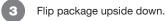
IR Package Wrap

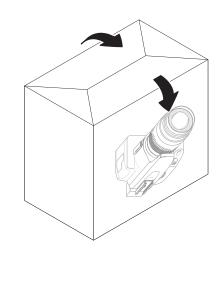




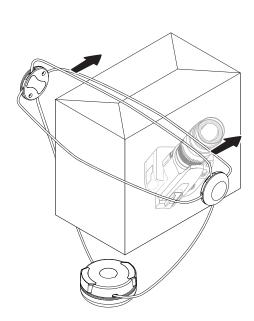




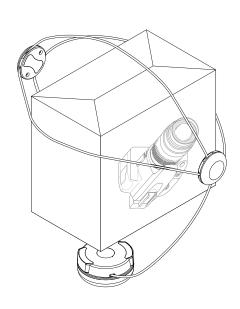




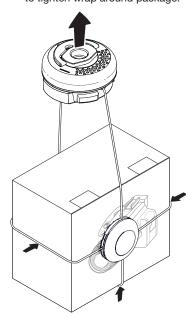


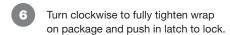


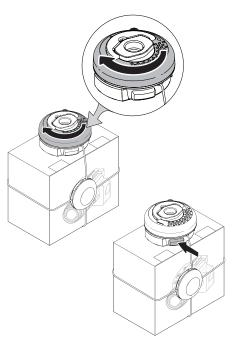








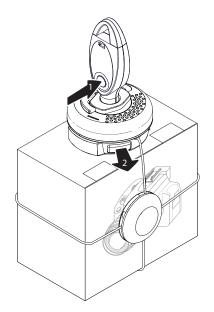




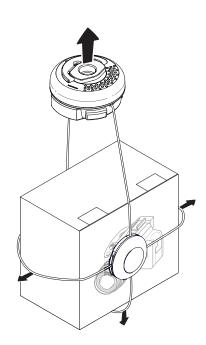


Removal

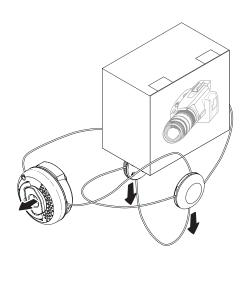
Place IR2 key onto IR lens and press button once to unlock wrap.



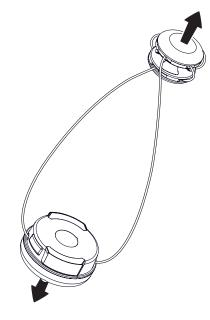




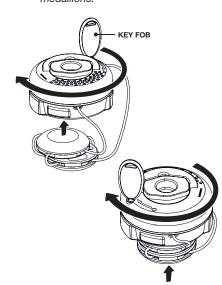








Note: For larger IR Package Wraps, do not force cable rewind down to medallions. There will be several medallions.



Turn key fob clockwise to reel in cord. inches of cable between housing and



SD0277 Rev3 08/17/15



www.invuesecurity.com

NA / LATAM // 704.752.6513 • 888.55.INVUE EMEA // +31.23.8900150 **APAC** // +852.3127.6811

© 2015 InVue Security Products Inc. All rights reserved. InVue is a registered trademark of InVue Security Products.